

### 1¾" Estate™ Traverse Rod Assembled Set

# **Track Style Dimensions**

#### **Track Overview**

- AMP™ Motorization available
- Assembled sets includes all necessary components
- Heavy duty, ball bearing pulleys
- Heavy duty, wheeled (Ripplefold™) or ball bearing (pleated) carriers
- Wall or ceiling mount available
- Multiple draw options available; manual or motorized

#### **Draw Types**












**Track Performance Data** Heading Minimum Maximum Maximum Style Style Mount Draw Track Length Track Length Fabric Weight lbs per ft One-Way 18 in 16 ft 64 lbs 4 83611 | 1¾" Estate™ Ceiling, Pleated, Manual or Ripplefold™ Wall Motorized Draw Two-Way 18 in 16 ft 64 lbs 4

#### 83601 Track Colors



#### **Estate Rounded Fascia Finish Options**

#### **Designer Metals Finishes**



#### Wrought Iron Finishes



## **Bracket Spacing & Mount Options**

Place brackets at each end. On the ends where the drapery will stack, place the next bracket at a maximum of 24" from the first bracket, then place remaining brackets at 48" intervals over the remainder of the track. Spacing may need to be shortened for heavier draperies. All mounting options are compatible with our AMP<sup>TM</sup> Motorization.



#### Wall Mount using parts:

To achieve this look, order Estate rod, wall mount and all components will be included.

**94129061** Zinc

1856973 Satin Nickel 1856978 Brushed Bronze 1857324

d Bronze Black



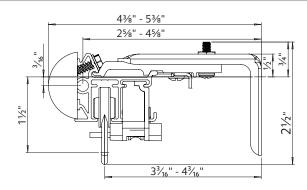
or 📝

or

or

or

#### 13/8" Wall Mount



#### Ceiling Mount using parts:

To achieve this look, order Estate rod, ceiling mounted. 94130xxx brackets are included with the rod. Then order item 1796061 ceiling mount bracket in the quantity needed based on the bracket spacing drawing.

94130xxx

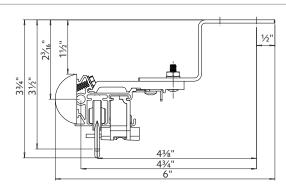
1796061



8



#### 13/8" Ceiling Mount

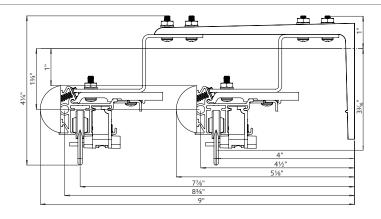


#### **Double Wall Mount using parts:**

To achieve this look, order Estate rod, ceiling mounted. 94130xxx brackets are included with the rod. Then order one, item 94125xxx double bracket and two, item 1796061 ceiling mount brackets multiplied by the quantity needed based on the bracket spacing drawing.



#### 13/4" Double Wall Mount

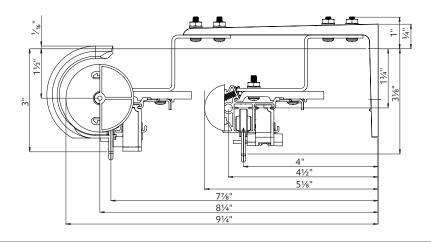


#### **Double Wall Mount using parts:**

To achieve this look, order Estate rod ceiling mounted. 94130xxx brackets are included with the rods. Then order one, item 94125xxx double bracket and two, item 1796061 ceiling mount bracket multiplied by the quantity needed based on the bracket spacing drawing.



#### 2" Front & 13/8" Back Double Wall Mount



#### **Double Wall Mount using parts:**

To achieve this look, order Estate rod ceiling mounted. 94130xxx brackets are included with the rod. Then order one, item 71134110 double bracket in the quantity needed based on the bracket spacing drawing.

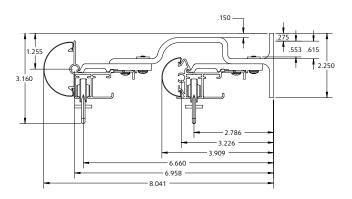
71134110

94130xxx



Ֆ

#### 2" Front & 13/8" Back Double Wall Mount



#### **Double Wall Mount using parts:**

To achieve this look, order Estate rod ceiling mounted. 94130xxx brackets are included with the rod. Then order one, item 71134110 double bracket in the quantity needed based on the bracket spacing drawing.

71134110

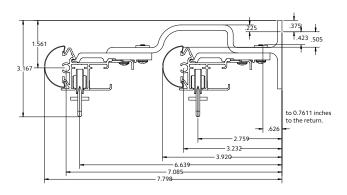
94130xxx



8



#### 1%" Front & 1%" Back Double Wall Mount



## **Track Components**

tem		Product Description	Notes
Right 84110	Left 84111	Buttmaster Carriers Right 84110   Left 84111 Heading Style: Pleated, Ripplefold™ Color: 025 White, 059 Black	Drapery panels butt together at center, no flat areas to overlap
Dink 04242	1-1-04214	Buttmaster Carriers Right 84213   Left 84214 Heading Style: Ripplefold™ Color: 059 Black, 061 Zinc	MARRAM
Right 84213  Right 84103	Left 84214 Left 84104	Overlap Carriers Right 84103   Left 84104 Heading Style: Pleated, Ripplefold™ Color: 059 Black, 061 Zinc	PPTP
Right	Left	Overlap Carriers Right 1856959 (black), 1856971 (brushed bronze), 1856960 (satin nickel), 93706055 (light gray) Left 1856974 (black), 1856976 (brushed bronze), 1856975 (satin nickel), 93707055 (light gray) Heading Style: Pleated	
all Bearing	Wheeled Ma	ster Carriers	
		16mm Ball Bearing Carrier 86700 Color: 025 White, 061 Gray, 064 Bronze, 059 Black	
Ripplefold™	Wheeled Ca	rriers	
17/8"		120% Ripplefold Carrier 82120 Color: 025 White, 059 Black	
21/	%" <u>•</u>	100% Ripplefold Carrier 82100 Color: 025 White, 059 Black	
23	%" 	80% Ripplefold Carrier 82080 Color: 025 White, 059 Black	
25/	\(\frac{\pi}{2}\)	60% Ripplefold Carrier 82060 Color: 025 White, 059 Black	
		Two Sides Snap Pendant 82001 Color: 025 White, 061 Gray, 064 Bronze, 059 Black,	To be used with Ripplefold wheeled carr (82120, 82100, 82080, 82060)